EARS

# CARMIGNAC ALTS ICAV CARMIGNAC CREDIT OPPORTUNITIES BEUR ACC

**IRISH COLLECTIVE ASSET-MANAGEMENT VEHICLE (ICAV)** 

IE000L20NS05

# **INVESTMENT OBJECTIVE**

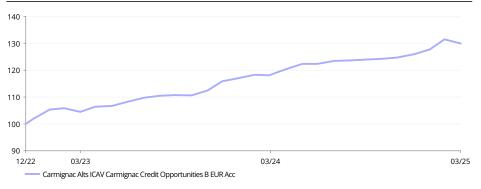
The Fund aims to achieve capital growth by capturing opportunities on global credit markets over a minimum investment period of 3 years. It deploys an active and unconstrained management strategy, consisting of a relative-value based approach and a fundamentally driven discretionary selection of corporate debt and securitization instruments with an objective to build a desirable allocation in terms of geographical areas, sectors and asset classes. The sub-fund has no reference indicator.

Fund management analysis can be found on P.3

### PERFORMANCE

Past performance is not necessarily indicative of future performance. Performances are net of fees (excluding possible entrance fees charged by the distributor).

#### FUND PERFORMANCE SINCE LAUNCH (Basis 100 - Net of fees)



#### CUMULATIVE AND ANNUALIZED PERFORMANCE (as of 31/03/2025 - Net of fees)

|         |                     | Cumulative Pe | rformance (%) |                     | Annualised Performance<br>(%) |
|---------|---------------------|---------------|---------------|---------------------|-------------------------------|
|         | Since<br>31/12/2024 | 1<br>Month    | 1<br>Year     | Since<br>16/12/2022 | Since<br>16/12/2022           |
| EUR Acc | 3.22                | -1.16         | 10.05         | 29.99               | 12.13                         |

### ANNUAL PERFORMANCE (%) (Net of fees)

|           | 2024 | 2023  | 2022 |
|-----------|------|-------|------|
| B EUR Acc | 8.67 | 13.83 | 1.81 |

| STATISTICS (%)             |      |          | VAR      |                 | PERFORMANCE<br>CONTRIBUTION |       |  |
|----------------------------|------|----------|----------|-----------------|-----------------------------|-------|--|
|                            | 1    | Launch   | Fund VaR | 1.6%            | Equity Portfolio            | -0.0% |  |
|                            | Year | 24411411 |          |                 | Bond Portfolio              | -3.9% |  |
| Fund Volatility            | 7.7  | 4.2      |          |                 | Bond Derivatives            | 0.0%  |  |
|                            |      |          |          |                 | Currency Derivatives        | 1.4%  |  |
| Calculation : Weekly basis |      |          |          | Cash and Others | -0.0%                       |       |  |
|                            |      |          |          |                 | Total                       | -2.5% |  |
|                            |      |          |          |                 | Gross monthly performanc    | е     |  |



\* A subscription application must be received by noon Irish time (13:00 CET), 5 business days before month end to be captured in the monthly NAV. A redemption request must be received by noon Irish time (13:00 CET), one business day before the month end of the previous month. (2) Exchange Rate EUR/USD as of

# Monthly Factsheet - 31/03/2025

Recommended

minimum investment horizon:



P. Verlé

A. Deneuville

## **KEY FIGURES**

| Modified Duration                                | 2.7  |
|--|------|
| Yield to Maturity <sup>(1)</sup>                 | 9.4% |
| Average Rating                                   | BB-  |
| Number of Bond Issuers                           | 82   |
| Number of Bonds                                  | 93   |
| Number of Loans                                  | 6    |
| (1) Calculated at the fixed income bucket level. |      |

#### FUND

SFDR Fund Classification: Article 6 Domicile: Ireland Fund Type: AIF Legal Form: ICAV Fiscal Year End: 31/12 Subscription/Redemption: Monthly\* Order Placement Cut-Off Time: Before 13:00 (CET/CEST) Fund Inception Date: 16/12/2022 Fund AUM: 122M€ / 132M\$ (2) Fund Currency: EUR

#### SHARE

Dividend Policy: Accumulation Date of 1st NAV: 16/12/2022 Base Currency: EUR Share class AUM: 39M€ NAV (share): 129.99€

#### FUND MANAGER(S)

Pierre Verlé since 16/12/2022 Alexandre Deneuville since 16/12/2022 Florian Viros since 16/12/2022

MARKETING COMMUNICATION

Please refer to the prospectus of the fund before making any final investment decisions. For more information please visit www.carmignac.fr

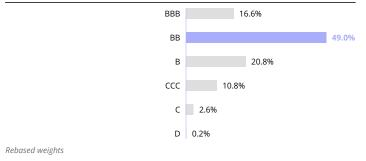
31/03/2025

#### CARMIGNAC ALTS ICAV CARMIGNAC CREDIT OPPORTUNITIES B EUR ACC

#### ASSET ALLOCATION

| Bonds   | 95.7% |
|---|-------|
| Emerging Markets Government Bonds                 | 0.5%  |
| Eastern Europe                                    | 0.5%  |
| Developed Countries Corporate Bonds               | 50.8% |
| Consumer Discretionary                            | 0.9%  |
| Energy  | 10.7% |
| Financials  | 24.9% |
| Healthcare  | 0.5%  |
| Industrials                                       | 4.2%  |
| Materials   | 0.4%  |
| Real Estate                                       | 8.7%  |
| Utilities   | 0.5%  |
| Emerging Markets Corporate Bonds                  | 24.6% |
| Energy  | 6.3%  |
| Financials  | 13.2% |
| Industrials                                       | 4.0%  |
| Materials   | 0.2%  |
| Real Estate                                       | 0.3%  |
| Utilities   | 0.7%  |
| Collateralized Loan Obligation (CLO)              | 19.9% |
| Equities  | 5.2%  |
| oans  | 1.2%  |
| Cash, Cash Equivalents and Derivatives Operations | -2.1% |

#### RATING BREAKDOWN



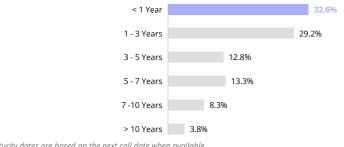
#### **GEOGRAPHIC BREAKDOWN**

|                 | Europe         |      | 67.1% |
|-----------------|----------------|------|-------|
|                 | Eastern Europe | 9.5% |       |
|                 | Latin America  | 9.1% |       |
|                 | North America  | 6.9% |       |
|                 | Middle East    | 4.4% |       |
|                 | Africa         | 3.0% |       |
| Rebased weights |                |      |       |

#### **TOP TEN - BONDS**

| Name  | Country        | Rating           | %     |
|---|----------------|------------------|-------|
| SAMHALLSBYGGNADSBOLAGET I<br>NORDEN HOLDING 5.00%<br>20/07/2029 | Sweden         | High Yield       | 3.4%  |
| RAIFFEISEN BANK INTERNATIONAL<br>15/12/2029                     | Czech Republic | High Yield       | 2.7%  |
| PROJECT GRAND UK 9.00%<br>01/06/2026                            | United Kingdom | High Yield       | 2.7%  |
| BLUENORD 9.50% 02/07/2027                                       | Norway         | High Yield       | 2.6%  |
| UNICREDIT 03/12/2032  | Czech Republic | High Yield       | 2.5%  |
| ERSTE GROUP BANK 15/04/2031                                     | Czech Republic | Investment Grade | 2.5%  |
| PARATUS ENERGY SERVICES 9.50%<br>27/12/2026                     | United Kingdom | High Yield       | 2.5%  |
| BANCO BILBAO VIZCAYA<br>ARGENTARIA 13/12/2030                   | Mexico         | High Yield       | 2.2%  |
| SAMHALLSBYGGNADSBOLAGET I<br>NORDEN 2.62% 30/04/2025            | Sweden         | High Yield       | 2.1%  |
| VENTURA OFFSHORE MIDCO<br>10.00% 19/10/2025                     | Bermuda        | High Yield       | 2.1%  |
| Total   |                |                  | 25.4% |

#### MATURITY BREAKDOWN



Maturity dates are based on the next call date when available.



### FUND MANAGEMENT ANALYSIS





#### MARKET ENVIRONMENT

- Credit markets went sideways during March, with some widening towards the end of the month
- Since the end of March, credit markets are going through an air pocket. Complexity premia are re-inflating and the opportunity set is getting more attractive
- Primary markets slowed in March, especially for new issuers or more difficult situations. They appear close to shut for now

#### PERFORMANCE COMMENTARY

- The fund delivered a negative performance in March.
- We have mainly been impacted by our investments in the financial segments and to a lesser extent by few energy and real estate names
- Our structured credit bucket (c.20% of our assets at the end of March) also performed negatively over the period

#### OUTLOOK AND INVESTMENT STRATEGY

- We continue to favor high yield tranches of European CLOs, which offer some of the best risk rewards across global credit and pay floating rates, protecting us against interest rate volatility.
- In March, we had the opportunity to buy our first loans in the portfolio.
- Other large allocations include financials, issuers in the natural resources space as well as the reorganized equity received in the context of a distressed debt investment. The bond portfolio yield is close to 9% (average rating BB-)
- We have decreased our cash exposure by c. 10%, in the first half of March and are in a good position to take advantage of the developing turmoil



### GLOSSARY

Active Management: An investment management approach where a manager aims to beat the market through research, analysis and their own judgement.

Bottom up investing: Investment based on analysis of individual companies, whereby that company's history, management, and potential are considered more important than general market or sector trends (as opposed to top down investing).

**Credit cycle:** A credit cycle describes the different phases of access to credit by borrowers. It alternates between periods of easily accessible funds to borrow due to low interest rates and periods of contraction where lending rules are more restrictive and interest rates are higher.

**Forward financial instruments:** A forward contract is a customized contract between two parties to buy or sell an asset at a specified price on a future date. A forward contract can be used for hedging or speculation, although its non-standardized nature makes it particularly apt for hedging. Unlike standard futures contracts, a forward contract can be customized to any commodity, amount and delivery date. A forward contract settlement can occur on a cash or delivery basis.

High yield: A loan or bond rated below investment grade because of its higher default risk. The return on these securities is generally higher.

Investment grade: A loan or bond that rating agencies have rated AAA to BBB-, generally indicating relatively low default risk.

Net asset value: Price of all units (in an FCP) or shares (in a SICAV).

Non-benchmarked: Portfolio construction is a result of Fund manager views and market analysis with no bias to any benchmark.

Yield to Maturity: Yield to Maturity (YTM) is the estimated annual rate of return expected on a bond if held until maturity and assuming all payments made as scheduled and reinvested at this rate. For perpetual bonds, the next call date is used for computation. Note that the yield shown does not take into account the FX carry and fees and expenses of the portfolio. The portfolio's YTM is the weighted average individual bonds holdings' YTMs within the portfolio.

### **CHARACTERISTICS**

| Share Class   | Date of 1st NAV | Bloomberg  | ISIN         | SEDOL | CUSIP | Management Fee | Entry costs <sup>(1)</sup> | Exit costs <sup>(2)</sup> | Ongoing<br>Charge <sup>(3)</sup> | Performance fee | Minimum Initial<br>Subscription <sup>(4)</sup> |
|---------------|-----------------|------------|--------------|-------|-------|----------------|----------------------------|---------------------------|----------------------------------|-----------------|--|
| B USD Acc Hdg | 16/12/2022      | CACRUSB ID | IE00049IEN86 |       |       | Max. 1.5%      | _                          | -                         | 1.17%                            | Yes             | USD 100000                                     |
| I USD Acc Hdg | 16/12/2022      | CACRUSI ID | IE00084T1EH2 |       |       | Max. 1.5%      | _                          | -                         | 1.87%                            | Yes             | USD 1000000                                    |
| I EUR Acc     | 16/12/2022      | CACREUI ID | IE000EFWOJR9 |       |       | Max. 1.5%      | —                          | -                         | 1.87%                            | Yes             | EUR 1000000                                    |
| B CHF Acc Hdg | 16/12/2022      | CACRCHB ID | IE000JQKKF49 |       |       | Max. 1.5%      | —                          | -                         | 1.17%                            | Yes             | CHF 100000                                     |
| B EUR Acc     | 16/12/2022      | CACROEB ID | IE000L20NS05 |       |       | Max. 1.5%      | —                          | -                         | 1.17%                            | Yes             | EUR 100000                                     |
| I CHF Acc Hdg | 16/12/2022      | CACRCHI ID | IE000NNU0CA7 |       |       | Max. 1.5%      | _                          | _                         | 1.87%                            | Yes             | CHF 1000000                                    |

(1) We do not charge an entry fee.(2) We do not charge an exit fee for this product.

(2) Orgoing charges are calce for the expenses for the last financial year ended. They may vary from year to year and do not include performance fees or transaction costs.
(4) Please refer to the prospectus for the minimum subsequent subscription amounts. The prospectus is available on the website: www.carmignac.com.

**MAIN RISKS OF THE FUND** 

**CREDIT:** Credit risk is the risk that the issuer may default. **INTEREST RATE:** Interest rate risk results in a decline in the net asset value in the event of changes in interest rates. **LIQUIDITY:** Temporary market distortions may have an impact on the pricing conditions under which the Fund might be caused to liquidate, initiate or modify its positions. **DISCRETIONARY MANAGEMENT:** Anticipations of financial market changes made by the Management Company have a direct effect on the Fund's performance, which depends on the stocks selected.

The Fund presents a risk of loss of capital.

### **IMPORTANT LEGAL INFORMATION**

Source: Carmignac at 31/03/2025. **This document is intended for professional clients.** IMPORTANT LEGAL INFORMATION: This document may not be reproduced, in whole or in part, without prior authorisation from the Investment Manager. This document does not constitute a subscription offer, nor does it constitute investment advice. CARMIGNAC ALTS ICAV (the "Fund") is an Irish Collective Asset-management Vehicle with segregated liability between Sub-Funds and limited liability incorporated under the laws of Ireland with registration number C475684 effective 11 April 2022. Carmignac Gestion S.A. has been appointed as the Investment Manager and Carmignac Gestion Luxembourg SA as the distributor of the Fund and Sub-Funds. Access to the Fund may be subject to restrictions with regard to certain persons or countries. The Fund is not registered in North America, in South America, in Asia nor is it registered in Japan. The Fund has not been registered under the US Securities Act of 1933. The Fund may not be offered or sold, directly or indirectly, for the benefit or on behalf of a U.S. person, according to the definition of the US Regulation S and/or SATA. The Fund may not be offered or sold, directly or indirectly, for the Investment Manager. This material was prepared by Carmignac Gestion Luxembourg SA and is being distributed in the UK by Carmignac Gestion Luxembourg SA, UK Branch (Registered in England and Wales with number FC031103, CSSF agreement of 10/06/2013). • Carmignac Gestion - Lavembourg SA UK Branch (Registered in England and Wales with number FC031103, CSSF agreement of 10/06/2013). • Carmignac Gestion - Lavembourg - City Link - 7 rue de la Chapelle - L-1325 Luxembourg - Tei: (+330 142 86 53 35 - Investment management company approved by the AMF - Public limited company with share capital of € 23,000,000 - RC Luxembourg - City Link - 7 rue de la Chapelle - L-1325 Luxembourg - Tei: (+352) 46 70 601. Subsidiary of Carmignac Gestion to invest in the promoted fund should take into account all its characteristics

Please refer to the prospectus of the fund before making any final investment decisions. For more information please visit www.carmignac.fr

