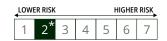
# CARMIGNAC PORTFOLIO GLOBAL BOND INCOME E USD HDG







LUXEMBOURG SICAV SUB-FUND

LU0992630326 Weekly factsheet - 02/05/2025

# **INVESTMENT OBJECTIVE**

International fixed income fund that implements interest rate, credit and currency strategies across the globe. Its flexible and opportunistic style enables the Fund to implement a largely unconstrained, conviction-driven allocation and swiftly adapt, when necessary, to fully exploit opportunities in all market conditions. In addition, the Fund seeks to invest sustainably for long-term growth and implements a socially responsible investment approach. The Fund aims to outperform its reference indicator over 3 years.

#### PERFORMANCE (%) (Net of fees)

	Fund	Reference Indicator
Week	-0.23	-0.12
Month	-1.36	-2.36
Beginning of the year	-0.44	-3.82
5 Years	10.31	-16.88

#### ANNUAL PERFORMANCE (%) (Net of fees)

	2024	2023	2022	2021	2020	2019	2018	2017	2016	2015
Income E USD Hdg	2.89	4.24	-4.58	0.34	5.58	10.68	-1.76	0.50	10.13	2.34
Poforonco Indicator	2 78	0.50	11 70	0.60	0.62	7.07	135	6.16	4.60	8 40

Past performance is not necessarily indicative of future performance. Performances are net of fees (excluding possible entrance fees charged by the distributor).

### ASSET ALLOCATION

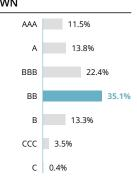
North America         10.           Asia-Pacific         1.           Europe         7.           Eastern Europe         0.           Emerging Markets Government Bonds         42.           Africa         11.           Latin America         11.           Asia         0.           Eastern Europe         12.           Middle East         7.           Developed Countries Corporate Bonds         13.           Consumer Discretionary         1.           Consumer Staples         0.           Energy         4.           Financials         3.           Industrials         0.           Materials         0.           Real Estate         1.           Emerging Markets Corporate Bonds         14.           Consumer Discretionary         0.           Energy         6.           Financials         2.           Industrials         1.           Materials         1.           Materials         1.           Real Estate         0.           Communication Services         0.           Utilities         0.           Collateralized Loan Obligation (C	Bonds	92.9%
Asia-Pacific 1. Europe 7. Eastern Europe 0. Emerging Markets Government Bonds 42. Africa 11. Latin America 11. Asia 0. Eastern Europe 12. Middle East 7. Developed Countries Corporate Bonds 13. Consumer Discretionary 1. Consumer Staples 0. Energy 4. Financials 3. Industrials 0. Materials 0. Real Estate 1. Emerging Markets Corporate Bonds 14. Consumer Discretionary 0. Energy 1. Emerging Markets Corporate Bonds 14. Consumer Discretionary 0. Energy 6. Financials 1. Emerging Markets Corporate Bonds 14. Consumer Discretionary 0. Energy 6. Financials 1. Emerging Markets Corporate Bonds 14. Consumer Discretionary 0. Energy 6. Consumer Discretionary 0. Energy 6. Financials 1. Industrials 1. Materials 1. Condustrials 1. Materials 1. Condustrials 1. C	<b>Developed Countries Government Bonds</b>	19.9%
Europe 7. Eastern Europe 0. Emerging Markets Government Bonds 42. Africa 11. Latin America 11. Asia 0. Eastern Europe 12. Middle East 7. Developed Countries Corporate Bonds 13. Consumer Discretionary 1. Consumer Staples 0. Energy 4. Financials 3. Industrials 0. Materials 0. Materials 0. Materials 1. Emerging Markets Corporate Bonds 14. Consumer Discretionary 0. Energy 1. Emerging Markets Corporate Bonds 14. Consumer Discretionary 0. Energy 6. Financials 1. Emerging Markets Corporate Bonds 14. Consumer Discretionary 0. Energy 6. Energy 6. Undustrials 1. Materials 1. Materials 1. Materials 1. Consumer Discretionary 0. Energy 6. Energing Market 7. Energing Market 7. Energing Market 8. Energy 6. Energy	North America	10.7%
Eastern Europe         0.           Emerging Markets Government Bonds         42.           Africa         11.           Latin America         11.           Asia         0.           Eastern Europe         12.           Middle East         7.           Developed Countries Corporate Bonds         13.           Consumer Discretionary         1.           Consumer Staples         0.           Energy         4.           Financials         0.           Industrials         0.           Materials         0.           Real Estate         1.           Emerging Markets Corporate Bonds         14.           Consumer Discretionary         0.           Energy         6.           Financials         12.           Industrials         1.           Materials         1.           Communication Services         0.	Asia-Pacific	1.5%
Emerging Markets Government Bonds         42.           Africa         11.           Latin America         11.           Asia         0.           Eastern Europe         12.           Middle East         7.           Developed Countries Corporate Bonds         13.           Consumer Discretionary         1.           Consumer Staples         0.           Energy         4.           Financials         3.           Industrials         0.           Materials         0.           Real Estate         1.           Emerging Markets Corporate Bonds         14.           Consumer Discretionary         0.           Energy         6.           Financials         2.           Industrials         1.           Materials         1.           Materials         1.           Materials         1.           Materials         1.           Materials         1.           Real Estate         0.           Communication Services         0.           Utilities         0.           Collateralized Loan Obligation (CLO)         3.           quities	Europe	7.3%
Africa 11. Latin America 11. Asia 0. Eastern Europe 12. Middle East 7. Developed Countries Corporate Bonds 13. Consumer Discretionary 1. Consumer Staples 0. Energy 4. Financials 3. Industrials 0. Materials 0. Materials 1. Emerging Markets Corporate Bonds 14. Consumer Discretionary 0. Energy 6. Financials 1. Emerging Markets Corporate Bonds 14. Consumer Discretionary 0. Financials 1. Emerging Markets Corporate Bonds 14. Consumer Discretionary 1. Emerging Markets Corporate Bonds 14. Consumer Discretionary 15. Emergy 16. Financials 17. Emerging Markets 18. Consumer Discretionary 19. Emergy 19. Emerging Markets 19. Emerging Market 19. Emerging M	Eastern Europe	0.5%
Latin America 11. Asia 0. Eastern Europe 12. Middle East 7. Developed Countries Corporate Bonds 13. Consumer Discretionary 1. Consumer Staples 0. Energy 4. Financials 3. Industrials 0. Materials 0. Materials 1. Emerging Markets Corporate Bonds 14. Consumer Discretionary 0. Emerging Markets Corporate Bonds 14. Consumer Discretionary 0. Financials 1. Materials 1. Materials 1. Materials 1. Materials 1. Consumer Discretionary 0. Emergy	<b>Emerging Markets Government Bonds</b>	42.2%
Asia 0.0 Eastern Europe 12. Middle East 7. Developed Countries Corporate Bonds 13. Consumer Discretionary 1. Consumer Staples 0. Energy 4. Financials 3. Industrials 0. Materials 0. Real Estate 1. Emerging Markets Corporate Bonds 14. Consumer Discretionary 0. Energy 6. Financials 1. Emerging Markets Corporate Bonds 14. Consumer Discretionary 0. Energy 6. Financials 1. Industrials 1. Materials 1. Materials 1. Conductive	Africa	11.0%
Eastern Europe 12 Middle East 7. Developed Countries Corporate Bonds 13. Consumer Discretionary 1. Consumer Staples 0. Energy 4. Financials 3. Industrials 0. Materials 0. Real Estate 1. Emerging Markets Corporate Bonds 14. Consumer Discretionary 0. Energy 6. Financials 1. Emerging Markets Corporate Bonds 14. Consumer Discretionary 0. Energy 6. Financials 1. Industrials 1. Materials 1. Materials 1. Consumer Discretionary 0. Energy 1. Emergy 1. Emerging Markets Corporate Bonds 14. Consumer Discretionary 0. Energy 1. Emergy 1. Emergy 1. Emerging Markets Corporate Bonds 14. Consumer Discretionary 0. Energy 1. Emergy 1. Emerging Market 1	Latin America	11.8%
Middle East 7.  Developed Countries Corporate Bonds 13. Consumer Discretionary 1. Consumer Staples 0. Energy 4. Financials 3. Industrials 0. Materials 0. Materials 1. Emerging Markets Corporate Bonds 14. Consumer Discretionary 0. Energy 6. Financials 1. Industrials 1. Industrials 1. Emerging Markets Corporate Bonds 14. Consumer Discretionary 0. Energy 6. Financials 1. Industrials 1. Materials 1. Materials 1. Communication Services 0. Utilities 0. Collateralized Loan Obligation (CLO) 3. Collateralized Loan Obligation (CLO) 4. Consey Market 0. Co	Asia	0.1%
Developed Countries Corporate Bonds Consumer Discretionary Consumer Staples Energy 4. Financials Industrials Materials Real Estate Emerging Markets Corporate Bonds Consumer Discretionary Energy 6. Financials Industrials Consumer Discretionary Energy 6. Financials Industrials Materials Materials 0. Consumer Discretionary 0. Energy 0.	Eastern Europe	12.1%
Consumer Discretionary  Consumer Staples  Energy Financials Industrials Materials Real Estate  Emerging Markets Corporate Bonds Consumer Discretionary Energy Financials Industrials  Consumer Discretionary Energy Energy Energy Energy Energy Energy Endustrials Industrials	Middle East	7.1%
Consumer Staples  Energy  4. Financials  Industrials  Materials  Real Estate  Emerging Markets Corporate Bonds  Consumer Discretionary  Energy  6. Financials  Industrials  1. Materials  1. Materials  1. Real Estate  0. Communication Services  Utilities  0. Collateralized Loan Obligation (CLO)  quities  loney Market  0. Consumer Discretionary	Developed Countries Corporate Bonds	13.0%
Energy 4. Financials 3. Industrials 0. Materials 0. Materials 1. Emerging Markets Corporate Bonds 14. Consumer Discretionary 0. Financials 2. Industrials 1. Materials 1. Materials 1. Materials 1. Materials 1. Materials 1. Communication Services 0. Utilities 0. Collateralized Loan Obligation (CLO) 3. Couley Market 0. Energy 6. Communication Services 0. Collateralized Loan Obligation (CLO) 3. Couley Market 0. Energy 6.	Consumer Discretionary	1.4%
Financials  Industrials  Materials  Real Estate  Industrials  Output  Consumer Discretionary  Energy  Financials  Industrials  Industrials  Industrials  Industrials  Industrials  Industrials  Materials  Industrials  Industrial	Consumer Staples	0.4%
Industrials 0. Materials 0. Real Estate 1. Emerging Markets Corporate Bonds 14. Consumer Discretionary 0. Energy 6. Financials 2. Industrials 1. Materials 1. Real Estate 0. Communication Services 0. Utilities 0. Collateralized Loan Obligation (CLO) 3. Quities 0. Longy Market 0. Longy M	Energy	4.9%
Materials 0. Real Estate 1. Emerging Markets Corporate Bonds 14. Consumer Discretionary 0. Energy 6. Financials 2. Industrials 1. Materials 1. Materials 1. Real Estate 0. Communication Services 0. Utilities 0. Collateralized Loan Obligation (CLO) 3. quities 0. Loney Market 0. Loney Mar	Financials	3.6%
Real Estate 1.  Emerging Markets Corporate Bonds 14.  Consumer Discretionary 0.  Energy 6.  Financials 2.  Industrials 1.  Materials 1.  Real Estate 0.  Communication Services 0.  Utilities 0.  Collateralized Loan Obligation (CLO) 3.  quities 0.  loney Market 0.  ash, Cash Equivalents and Derivatives 6.	Industrials	0.3%
Emerging Markets Corporate Bonds  14. Consumer Discretionary  Energy  6. Financials  1. Materials  Materials  1. Materials  1. Communication Services  Utilities  0. Collateralized Loan Obligation (CLO)  3. quities  loney Market  ash, Cash Equivalents and Derivatives	Materials	0.5%
Consumer Discretionary 0. Energy 6. Financials 2. Industrials 1. Materials 1. Materials 1. Communication Services 0. Utilities 0. Collateralized Loan Obligation (CLO) 3. quities 0. Industrials 1. Collateralized Loan Obligation (CLO) 3. Collateralized Loan Obligation (CLO) 4. Collateral	Real Estate	1.8%
Energy 6. Financials 2. Industrials 1. Materials 1. Materials 1. Real Estate 0. Communication Services 0. Utilities 0. Collateralized Loan Obligation (CLO) 3. quities 0. loney Market 0. ash, Cash Equivalents and Derivatives	Emerging Markets Corporate Bonds	14.4%
Financials  Industrials  Industrials  Industrials  Inderials  Inde	Consumer Discretionary	0.2%
Industrials 1. Materials 1. Real Estate 0. Communication Services 0. Utilities 0. Collateralized Loan Obligation (CLO) 3. quities 0. loney Market 0. ash, Cash Equivalents and Derivatives	Energy	6.8%
Materials 1. Real Estate 0. Communication Services 0. Utilities 0. Collateralized Loan Obligation (CLO) 3. quities 0. loney Market 0. ash, Cash Equivalents and Derivatives	Financials	2.8%
Real Estate 0. Communication Services 0. Utilities 0. Collateralized Loan Obligation (CLO) 3. quities 0. Ioney Market 0. ash, Cash Equivalents and Derivatives	Industrials	1.3%
Communication Services 0. Utilities 0. Collateralized Loan Obligation (CLO) 3. quities 0. Ioney Market 0. ash, Cash Equivalents and Derivatives	Materials	1.5%
Utilities 0. Collateralized Loan Obligation (CLO) 3. quities 0. Ioney Market 0. ash, Cash Equivalents and Derivatives	Real Estate	0.5%
Collateralized Loan Obligation (CLO) 3. quities 0. loney Market 0. ash, Cash Equivalents and Derivatives	Communication Services	0.9%
quities 0. Ioney Market 0. ash, Cash Equivalents and Derivatives	Utilities	0.4%
Ioney Market 0. ash, Cash Equivalents and Derivatives	Collateralized Loan Obligation (CLO)	3.4%
ash, Cash Equivalents and Derivatives	quities	0.5%
	Money Market	0.0%
perace	ash, Cash Equivalents and Derivatives Operations	6.6%

#### MATURITY BREAKDOWN



Maturity dates are based on the next call date when available.

#### RATING BREAKDOWN





A. Adjriou

## **KEY FIGURES**

Modified Duration	4.4
Yield to Maturity <sup>(1)</sup>	5.8%
Average Rating	BBB
Average Coupon	5.0%
Number of Bond Issuers	97
Number of Ronds	135

(1) Calculated at the fixed income bucket level.

# **PROFILE**

#### **FUND**

SFDR Fund Classification: Article 8

Domicile: Luxembourg Fund Type: UCITS Legal Form: SICAV

**SICAV Name:** Carmignac Portfolio

Fiscal Year End: 31/12

Subscription/Redemption: Daily

Order Placement Cut-Off Time: Before 18:00

(CET/CEST)

Fund Inception Date: 14/12/2007

#### SHARE

**Dividend Policy:** Distribution **Date of 1st NAV:** 15/11/2013 **Base Currency:** USD

# FUND MANAGER(S)

Abdelak Adjriou since 01/09/2021

#### REFERENCE INDICATOR

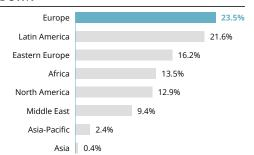
JPM Global Government Bond index.

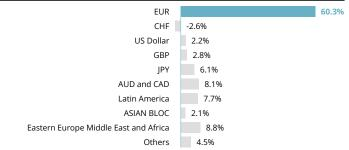


#### CARMIGNAC PORTFOLIO GLOBAL BOND INCOME E USD HDG

#### **GEOGRAPHIC BREAKDOWN**

# NET CURRENCY EXPOSURE OF THE FUND





#### **TOP TEN - BONDS**

Name	Country	Rating	%
UNITED STATES 0.12% 15/04/2026	USA	Investment Grade	5.8%
POLAND 2.00% 25/08/2036	Poland	Investment Grade	4.2%
UNITED STATES 4.00% 28/02/2030	USA	Investment Grade	3.9%
SPAIN 2.80% 31/05/2026	Spain	Investment Grade	3.1%
OMAN 6.75% 28/10/2027	Oman	High Yield	3.0%
ITALY 2.00% 01/12/2025	Italy	Investment Grade	2.1%
SPAIN 2.50% 31/05/2027	Spain	Investment Grade	2.1%
HUNGARY 4.50% 16/06/2034	Hungary	Investment Grade	2.0%
BRAZIL 6.00% 15/05/2027	Brazil	High Yield	2.0%
ISHARES USD HIGH YIELD CORP BOND UCITS ETF	Ireland	High Yield	2.0%
Total			30.3%

# **CHARACTERISTICS**

Share Class	Date of 1st NAV	Bloomberg	ISIN	Management Fee	Entry costs <sup>(1)</sup>	Exit costs <sup>(2)</sup>	Management fees and other administrative or operating costs <sup>(3)</sup>	Transaction	Performance fees <sup>(5)</sup>	Minimum Initial Subscription <sup>(6)</sup>
Income E USD Hdg	15/11/2013	CARGBEH LX	LU0992630326	Max. 1.4%	_		1.61%	0.84%	20%	_

(1) We do not charge an entry fee. (2) We do not charge an exit fee for this product. (3) of the value of your investment per year. This estimate is based on actual costs over the past year. (4) of the value of your investment per year. This is an estimate of the costs incurred when we buy and sell the investments underlying the product. The actual amount varies depending on the quantity we buy and sell. (5) when the share class overperforms the Reference indicator during the performance period. It will be payable also in case the share class has overperformed the reference indicator but had a negative performance. Underperformance is clawed back for 5 years. The actual amount will vary depending on how well your investment performs. The aggregated cost estimation above includes the average over the last 5 years, or since the product creation if it is less than 5 years. (6) Please refer to the prospectus for the minimum subsequent subscription amounts. The prospectus is available on the website: www.carmignac.com.

#### MAIN RISKS OF THE FUND

CREDIT: Credit risk is the risk that the issuer may default. INTEREST RATE: Interest rate risk results in a decline in the net asset value in the event of changes in interest rates. CURRENCY: Currency risk is linked to exposure to a currency other than the Fund's valuation currency, either through direct investment or the use of forward financial instruments. DISCRETIONARY MANAGEMENT: Anticipations of financial market changes made by the Management Company have a direct effect on the Fund's performance, which depends on the stocks selected.

The Fund presents a risk of loss of capital.

# **IMPORTANT LEGAL INFORMATION**

Source: Carmignac at 02/05/2025. **This document is intended for professional clients.** Copyright: The data published in this presentation are the exclusive property of their owners, as mentioned on each page. From 01/01/2013 the equity index reference indicators are calculated net dividends reinvested. This document may not be reproduced, in whole or in part, without prior authorisation from the management company. This document does not constitute a subscription offer, nor does it constitute investment advice. Access to the Fund may be subject to restrictions with regard to certain persons or countries. The Fund is not registered in North America, in Asia nor is it registered in Japan. The Funds are registered in Singapore as restricted foreign scheme (for professional clients only). The Fund has not been registered under the US Securities Act of 1933. The Fund may not be offered or sold, directly or indirectly, for the benefit or on behalf of a U.S. person, according to the definition of the US Regulation S and/or FATCA. The Fund presents a risk of loss of capital. The risks and fees are described in the KID (Key Information Document). The Fund's prospectus, KIDs and annual reports are available at www.carmignac.com, or upon request to the Management Company. The KID must be made available to the subscriber prior to subscription. The Management Company can cease promotion in your country anytime. Investors have access to a summary of their rights in English on the following link at section 5: https://www.carmignac.com/en\_US/regulatory-information. - In Switzerland, the Fund's respective prospectuses, KIDs and annual reports are available at www.carmignac.coh, or through our representative in Switzerland, CACEIS (Switzerland) S.A., Route de Signy 35, CH-1260 Nyon. The paying agent is CACEIS Bank, Montrouge, Nyon Branch / Switzerland, Route de Signy 35, 1260 Nyon. - In the United Kingdom, the Funds' respective prospectuses, KIDs and annual reports are available at www.carmignac.co.uk, or upon request to the Man

CARMIGNAC GESTION, 24, place Vendôme - F-75001 Paris - Tél : (+33) 01 42 86 53 35 Investment management company approved by the AMF Public limited company with share capital of € 13,500,000 - RCS Paris B 349 501 676
CARMIGNAC GESTION Luxembourg, - City Link - 7, rue de la Chapelle - L-1325 Luxembourg - Tel : (+352) 46 70 60 1 Subsidiary of Carmignac Gestion - Investment fund management company approved by the CSSF Public limited company with share capital of € 23,000,000 - RCS Luxembourg B 67 549

