CARMIGNAC PORTFOLIO PATRIMOINE F GBP ACC





1 2 3* 4 5 6 7

LUXEMBOURG SICAV SUB-FUND

LU0992627884 Weekly factsheet - 27/12/2024

INVESTMENT OBJECTIVE

A mixed fund tapping into three performance drivers: international bonds, international equities and currencies. At least 40% of its assets are invested in fixed income products and money market instruments at all times. Its flexible allocation aims to mitigate capital fluctuation while seeking sources of return. The Fund aims to outperform its reference indicator over 3 years.

PERFORMANCE (%) (Net of fees)

| 0.42 | -0.07 |
|-------|---------------|
| -0.42 | -0.68 |
| 2.97 | 6.48 |
| 10.27 | 23.93 |
| | -0.42 2.97 |

ANNUAL PERFORMANCE (%) (Net of fees)

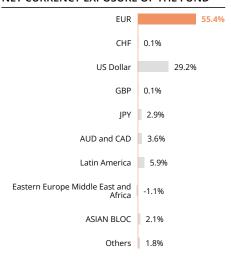
| | 2023 | 2022 | 2021 | 2020 | 2019 | 2018 | 2017 | 2016 | 2015 | 2014 |
|---------------------|------|-------|-------|-------|-------|-------|------|-------|-------|------|
| F GBP Acc | 0.29 | -3.63 | -6.46 | 19.79 | 5.01 | -9.77 | 4.60 | 20.87 | -3.79 | 2.00 |
| Reference Indicator | 5.22 | -5.17 | 6.31 | 11.11 | 11.57 | 1.04 | 5.52 | 25.14 | 2.91 | 8.17 |

Past performance is not necessarily indicative of future performance. Performances are net of fees (excluding possible entrance fees charged by the distributor).

ASSET ALLOCATION

| Equities | 44.5% |
|--|-------|
| Developed Countries | 34.7% |
| North America | 28.4% |
| Asia-Pacific | 0.7% |
| Europe | 5.6% |
| Emerging Markets | 9.8% |
| Latin America | 2.1% |
| Asia | 7.7% |
| Bonds | 44.4% |
| Developed Countries Government Bonds | 12.7% |
| Emerging Markets Government Bonds | 2.8% |
| Developed Countries Corporate Bonds | 16.5% |
| Emerging Markets Corporate Bonds | 8.5% |
| Collateralized Loan Obligation (CLO) | 3.9% |
| Money Market | 3.9% |
| Cash, Cash Equivalents and Derivatives Operations | 7.3% |

NET CURRENCY EXPOSURE OF THE FUND





G. Rigeade, K. Barrett, E. Ben Zimra, C. Moulin, J. Hirsch

KEY FIGURES

| Equity Investment Rate | 44.5% |
|----------------------------------|-------|
| Net Equity Exposure | 39.4% |
| Modified Duration | 0.4 |
| Yield to Maturity ⁽¹⁾ | 5.1% |
| Average Rating | BBB |
| Number of Equity Issuers | 47 |
| Average Coupon | 3.9% |
| Number of Bond Issuers | 119 |
| Active Share | 84.4% |
| | |

(1) Calculated at the fixed income bucket level.

PROFILE

FUND

SFDR Fund Classification: Article 8

Domicile: Luxembourg Fund Type: UCITS Legal Form: SICAV

SICAV Name: Carmignac Portfolio

Fiscal Year End: 31/12

Subscription/Redemption: Daily

Order Placement Cut-Off Time: Before 15:00

(CET/CEST)

Fund Inception Date: 15/11/2013

SHARE

Dividend Policy: Accumulation Date of 1st NAV: 15/11/2013 Base Currency: GBP

FUND MANAGER(S)

Guillaume Rigeade since 20/09/2023 Kristofer Barrett since 08/04/2024 Eliezer Ben Zimra since 20/09/2023 Christophe Moulin since 20/09/2023 Jacques Hirsch since 20/09/2023

REFERENCE INDICATOR⁽²⁾

40% MSCI AC World NR index + 40% ICE BofA Global Government index + 20% €STR capitalized index. Quarterly Rebalanced.



^{*} For the share class Carmignac Portfolio Patrimoine F GBP Acc. Risk Scale from the KID (Key Information Document). Risk 1 does not mean a risk-free investment. This indicator may change over time. (2) Until 31/12/2012, the reference indicators' equity indices were calculated ex-dividend. Since 01/01/2013, they have been calculated with net dividends reinvested. Until 31 December 2020, the bond index was the FTSE Citigroup WGBI All Maturities Eur. Until 31/12/2021, the reference indicator was 50% MSCI AC World NR (USD), 50% ICE BofA Global Government Index. Performances are presented using the chaining method.

EQUITY COMPONENT

EQUITY DERIVATIVES

| | Short | Long |
|------------------------------|-------|------|
| BASKET US REAL ESTATE | × | |
| Equity derivatives | × | |
| NYSE ARCA GOLD MINERS NTR | | × |
| STXE 600 AU&PT € PR | × | |
| Total (Short + Long) | -5.′ | 1% |

SECTOR BREAKDOWN

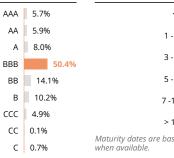
| 32.0% |
|-------|
| 18.8% |
| 14.6% |
| 14.2% |
| 8.9% |
| 4.6% |
| 3.8% |
| 3.0% |
| |

TOP TEN - EQUITIES

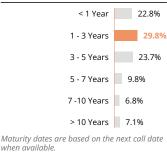
| Name | Country | Sector | % |
|--|-------------|------------------------|-------|
| TAIWAN SEMICONDUCTOR MANUFACTURING CO LTD | Taiwan | Information Technology | 4.5% |
| AMAZON.COM INC | USA | Consumer Discretionary | 3.0% |
| NVIDIA CORP | USA | Information Technology | 1.9% |
| UBS GROUP AG | Switzerland | Financials | 1.7% |
| SCHLUMBERGER NV | USA | Energy | 1.7% |
| MICROSOFT CORP | USA | Information Technology | 1.6% |
| HERMES INTERNATIONAL SCA | France | Consumer Discretionary | 1.6% |
| MCKESSON CORP | USA | Healthcare | 1.5% |
| SYNOPSYS INC | USA | Information Technology | 1.4% |
| CENTENE CORP | USA | Healthcare | 1.4% |
| Total | | | 20.4% |

BOND COMPONENT

RATING BREAKDOWN



MATURITY BREAKDOWN



TOP TEN - BONDS

| Name | Country | Rating | % |
|--|---------|------------------|-------|
| ITALY 3.50% 15/01/2026 | Italy | Investment Grade | 4.3% |
| UNITED STATES 0.12% 15/04/2026 | USA | Investment Grade | 2.3% |
| FRANCE 0.10% 01/03/2029 | France | Investment Grade | 1.4% |
| ITALY 0.50% 01/02/2026 | Italy | Investment Grade | 1.4% |
| PETROLEOS MEXICANOS 4.88% 21/02/2028 | Mexico | High Yield | 1.1% |
| ITALY CPI FOI EX TOBACCO UNREV | Italy | Investment Grade | 0.9% |
| BNP PARIBAS 11/06/2030 | France | Investment Grade | 0.9% |
| ITALY 1.60% 22/11/2028 | Italy | Investment Grade | 0.8% |
| ROMANIA 4.62% 03/04/2049 | Romania | Investment Grade | 0.7% |
| RAIFFEISEN BANK INTERNATIONAL 15/06/2026 | Austria | High Yield | 0.6% |
| Total | | | 14.4% |

MAIN RISKS OF THE FUND

EQUITY: The Fund may be affected by stock price variations, the scale of which is dependent on external factors, stock trading volumes or market capitalization. **INTEREST RATE:** Interest rate risk results in a decline in the net asset value in the event of changes in interest rates. **CREDIT:** Credit risk is the risk that the issuer may default. **CURRENCY:** Currency risk is linked to exposure to a currency other than the Fund's valuation currency, either through direct investment or the use of forward financial instruments.

The Fund presents a risk of loss of capital.

IMPORTANT LEGAL INFORMATION

Source: Carmignac at 27/12/2024. **This document is intended for professional clients.** Copyright: The data published in this presentation are the exclusive property of their owners, as mentioned on each page. From 01/01/2013 the equity index reference indicators are calculated net dividends reinvested. This document may not be reproduced, in whole or in part, without prior authorisation from the management company. This document does not constitute a subscription offer, nor does it constitute investment advice. Access to the Fund may be subject to restrictions with regard to certain persons or countries. The Fund is not registered in North America, in South America, in Asia nor is it registered in Japan. The Funds are registered in Singapore as restricted foreign scheme (for professional clients only). The Fund has not been registered under the US Securities Act of 1933. The Fund may not be offered or sold, directly or indirectly, for the benefit or on behalf of a U.S. person, according to the definition of the US Regulation S and/or FATCA. The Fund presents a risk of loss of capital. The risks and fees are described in the KID (Key Information Document). The Fund's prospectus, KIDs and annual reports are available at www.carmignac.com, or upon request to the Management Company. The KID must be made available to the subscriber prior to subscription. The Management Company can cease promotion in your country anytime. Investors have access to a summary of their rights in English on the following link at section 5: https://www.carmignac.com/en_US/regulatory-information. - In Switzerland, the Fund's respective prospectuses, KIDs and annual reports are available at www.carmignac.com/en_US/regulatory-information. - In Switzerland, the Fund's respective prospectuses, KIDs and annual reports are available at www.carmignac.co., or through our representative in Switzerland, CACEIS (Switzerland) S.A., Route de Signy 35, CH-1260 Nyon.The paying agent is CACEIS Bank, Montrouge, Nyon Branch / Switzerland, Route de Signy 35,

CARMIGNAC GESTION, 24, place Vendôme - F-75001 Paris - Tél : (+33) 01 42 86 53 35 Investment management company approved by the AMF Public limited company with share capital of € 13,500,000 - RCS Paris B 349 501 676
CARMIGNAC GESTION Luxembourg, - City Link - 7, rue de la Chapelle - L-1325 Luxembourg - Tel : (+352) 46 70 60 1 Subsidiary of Carmignac Gestion - Investment fund management company approved by the CSSF Public limited company with share capital of € 23,000,000 - RCS Luxembourg B 67 549

