
# CARMIGNAC PORTFOLIO SÉCURITÉ FW CHF ACC HDG







LUXEMBOURG SICAV SUB-FUND

LU0992625086 Weekly factsheet - 02/05/2025

# **INVESTMENT OBJECTIVE**

Fund invested in bonds and other debt securities denominated in Euro. Its active, flexible low duration strategy enables the Fund to implement conviction-driven strategies mainly on European markets with no bias to any benchmark. In addition, the Fund seeks to invest sustainably for long-term growth and implements a socially responsible investment approach. It seeks to outperform its reference indicator, the ICE BofA ML 1-3 Y Euro All Government Index (EUR), over a 2-year investment horizon.

## PERFORMANCE (%) (Net of fees)

	Fund	Reference Indicator
Week	-0.11	-0.02
Month	0.08	0.61
Beginning of the year	0.26	1.33
5 Years	6.21	2.58

#### ANNUAL PERFORMANCE (%) (Net of fees)

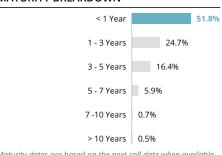
	2024	2023	2022	2021	2020	2019	2018	2017	2016	2015
FW CHF Acc Hdg	3.03	2.23	-4.70	0.12	2.09	3.43	-3.22	-0.15	1.68	0.52
Reference Indicator	3 16	3.40	-4 82	-0.71	-0.15	0.07	-0.29	-0.39	0.30	0.72

Past performance is not necessarily indicative of future performance. Performances are net of fees (excluding possible entrance fees charged by the distributor).

### **ASSET ALLOCATION**

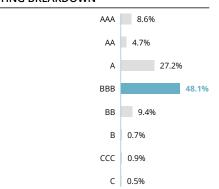
Developed Countries Government Bonds	2.1%
Europe	1.9%
Eastern Europe	0.2%
<b>Developed Countries Corporate Bonds</b>	51.1%
Consumer Discretionary	2.2%
Consumer Staples	1.2%
Energy	9.0%
Financials	26.5%
Healthcare	0.9%
Industrials	3.9%
Information Technology	0.6%
Materials	1.0%
Real Estate	1.8%
Communication Services	1.8%
Utilities	2.2%
<b>Emerging Markets Corporate Bonds</b>	4.1%
Consumer Discretionary	0.4%
Energy	0.2%
Financials	3.0%
Industrials	0.3%
Real Estate	0.2%
Collateralized Loan Obligation (CLO)	7.2%
Money Market	30.4%
Cash, Cash Equivalents and Derivatives Operations	5.0%

### MATURITY BREAKDOWN



Maturity dates are based on the next call date when available.

## RATING BREAKDOWN







M.-A. Allier

A. Guedy

## **KEY FIGURES**

Modified Duration	1.6
Yield to Maturity <sup>(1)</sup>	4.4%
Average Rating	A-
Average Coupon	3.1%
Number of Bond Issuers	203
Number of Bonds	327

(1) Calculated at the fixed income bucket level.

## **PROFILE**

#### **FUND**

SFDR Fund Classification: Article 8

**Domicile:** Luxembourg **Fund Type:** UCITS **Legal Form:** SICAV

**SICAV Name:** Carmignac Portfolio

Fiscal Year End: 31/12

Subscription/Redemption: Daily

Order Placement Cut-Off Time: Before 15:00

(CET/CEST)

Fund Inception Date: 25/11/2013

## SHARE

**Dividend Policy:** Accumulation **Date of 1st NAV:** 25/11/2013 **Base Currency:** CHF

### **FUND MANAGER(S)**

Marie-Anne Allier since 29/04/2019 Aymeric Guedy since 01/03/2023

## REFERENCE INDICATOR<sup>(2)</sup>

ICE BofA 1-3 Year All Euro Government index.



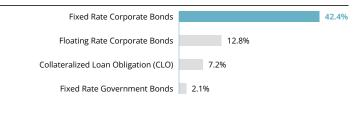
<sup>\*</sup> For the share class Carmignac Portfolio Sécurité FW CHF Acc Hdg. Risk Scale from the KID (Key Information Document). Risk 1 does not mean a risk-free investment. This indicator may change over time. (2) Until 31 December 2020, the reference indicator was the Euro MTS 1-3 years. Performances are presented using the chaining method.

## CARMIGNAC PORTFOLIO SÉCURITÉ FW CHF ACC HDG

#### **TOP TEN - BONDS**

Name	Country	Rating	%
REPSOL INTERNATIONAL FINANCE 22/12/2026	Spain	Investment Grade	0.8%
REPSOL INTERNATIONAL FINANCE 11/03/2026	Spain	Investment Grade	0.7%
BP CAPITAL MARKETS 22/03/2026	USA	Investment Grade	0.7%
TOTALENERGIES 25/10/2027	France	Investment Grade	0.7%
AMCO - ASSET MANAGEMENT CO 4.38% 27/02/2026	Italy	Investment Grade	0.6%
BP CAPITAL MARKETS 22/03/2029	USA	Investment Grade	0.6%
WINTERSHALL DEA FINANCE 3.83% 03/07/2029	Germany	Investment Grade	0.6%
ITALY 2.80% 20/02/2026	Italy	Investment Grade	0.6%
ENI TV 11/02/2027	Norway	Investment Grade	0.5%
ENEL 08/06/2027	Italy	Investment Grade	0.5%
Total			6.3%

#### FIXED INCOME BREAKDOWN



## **CHARACTERISTICS**

Share Class	Date of 1st NAV	Bloomberg	ISIN	Management Fee		Exit costs <sup>(2)</sup>	Management fees and other administrative or operating costs <sup>(3)</sup>	Transaction costs <sup>(4)</sup>	Performance fees <sup>(5)</sup>	Minimum Initial Subscription <sup>(6)</sup>
FW CHF Acc Hdg	25/11/2013	CARPSFC LX	LU0992625086	Max. 0.55%	_	_	0.64%	0.23%	_	_

(1) We do not charge an entry fee. (2) We do not charge an exit fee for this product. (3) of the value of your investment per year. This estimate is based on actual costs over the past year. (4) of the value of your investment per year. This is an estimate of the costs incurred when we buy and sell the investments underlying the product. The actual amount varies depending on the quantity we buy and sell. (5) There is no performance fee for this product. (6) Please refer to the prospectus for the minimum subsequent subscription amounts. The prospectus is available on the website: www.carmignac.com.

# MAIN RISKS OF THE FUND

INTEREST RATE: Interest rate risk results in a decline in the net asset value in the event of changes in interest rates. CREDIT: Credit risk is the risk that the issuer may default. RISK OF CAPITAL LOSS: The portfolio does not guarantee or protect the capital invested. Capital loss occurs when a unit is sold at a lower price than that paid at the time of purchase. CURRENCY: Currency risk is linked to exposure to a currency other than the Fund's valuation currency, either through direct investment or the use of forward financial instruments.

The Fund presents a risk of loss of capital.

# **IMPORTANT LEGAL INFORMATION**

Source: Carmignac at 02/05/2025. **This document is intended for professional clients.** Copyright: The data published in this presentation are the exclusive property of their owners, as mentioned on each page. From 01/01/2013 the equity index reference indicators are calculated net dividends reinvested. This document may not be reproduced, in whole or in part, without prior authorisation from the management company. This document does not constitute a subscription offer, nor does it constitute investment advice. Access to the Fund may be subject to restrictions with regard to certain persons or countries. The Fund is not registered in North America, in South America, in Asia nor is it registered in Japan. The Funds are registered in Singapore as restricted foreign scheme (for professional clients only). The Fund has not been registered under the US Segulation S and/or FATCA. The Fund presents a risk of loss of capital. The risks and fees are described in the KID (Key Information Document). The Fund's prospectus, KIDs and annual reports are available at www.carmignac.com, or upon request to the Management Company. The KID must be made available to the subscriber prior to subscription. The Management Company can cease promotion in your country anytime. Investors have access to a summary of their rights in English on the following link at section 5: https://www.carmignac.com/en\_US/regulatory-information. - In Switzerland, the Fund's respective prospectuses, KIDs and annual reports are available at www.carmignac.coh, or through our representative in Switzerland, CACEIS (Switzerland) S.A., Route de Signy 35, CH-1260 Nyon.The paying agent is CACEIS Bank, Montrouge, Nyon Branch / Switzerland, Route de Signy 35, 1260 Nyon. - In the United Kingdom, the Funds' respective prospectuses, KIDs and annual reports are available at www.carmignac.co.uk, or upon request to the Management Company, or for the French Funds, at the offices of the Facilities Agent at BNP PARIBAS SECURITIES SERVICES, operating through its branch in Lond

CARMIGNAC GESTION, 24, place Vendôme - F-75001 Paris - Tél: (+33) 01 42 86 53 35 Investment management company approved by the AMF Public limited company with share capital of € 13,500,000 - RCS Paris B 349 501 676 CARMIGNAC GESTION Luxembourg, - City Link - 7, rue de la Chapelle - L-1325 Luxembourg - Tel: (+352) 46 70 60 1 Subsidiary of Carmignac Gestion - Investment fund management company approved by the CSSF Public limited company with share capital of € 23,000,000 - RCS Luxembourg B 67 549

